

Welcome to the Phonics Classroom of SET 1 SPEED SOUNDS AT BVIS



Good news!

Top ten World's Best School for Innovation 2023



- 1 single approach.
- 'Learn One,
 Know Two'.
- Ensures consistency.

Aims of the Session



- To know why we teach the sounds the way we do at BVIS.
- To learn to pronounce the first 31 sounds in English and 36 sounds in Vietnamese your child will be learning at school.
- To teach you some techniques that you will use at home when you help your child to learn their sounds.
- ...to have fun, as that is how your children learn best!

We will finish by 10:00 am and we will be around for any questions at the end.

Accents



- Vietnamese accents
- English accents



Why do we teach phonics?

 One of the most important things for children to learn at school.

Reading lots = more chance of success at school.

A love for reading will stay with them for life.

 It improves concentration and memory and strengthens their imagination and creativity!

English / Vietnamese

Sounds are represented by written letters, and we blend the sounds to make words.





 English has 44 sounds using just 26 letters

 English is not always phonetic (read, read)

- Vietnamese has over 130 sounds and 29 letters.
- All the Vietnamese words are phonetic (decodable).
- BVIS has a unique phonics program!

Complex Speed Sounds

Consonant sounds

sh th ti ci ng nk z S ٧ m n İl le nn kn mm ZZ rr SS ve mb wr S se se C ce

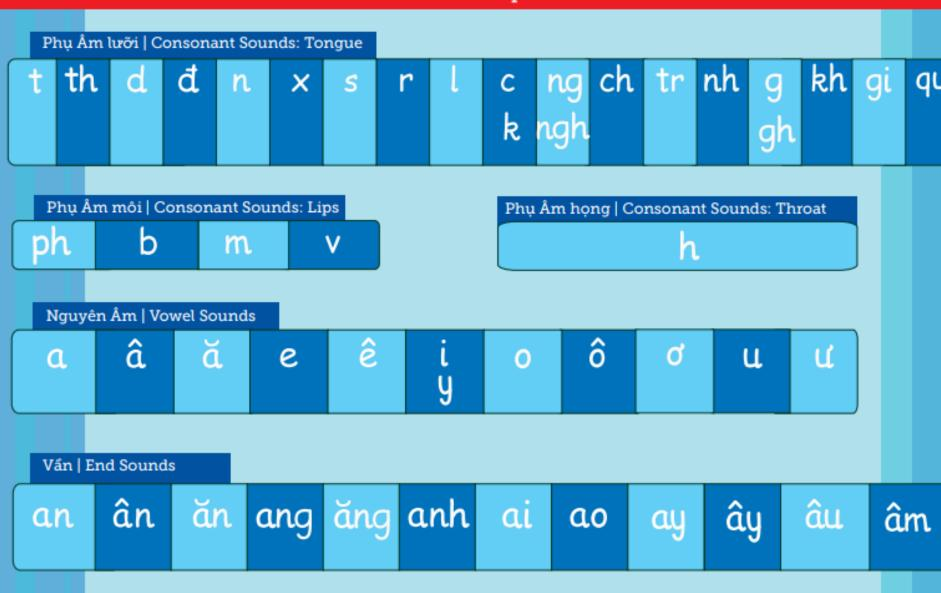
b bb д Д h ch 9 99 y qи × c k P W tch tt wh g ge dge pp ck ch

Vowel sounds


igh i-è ay a-e 0 ш ee ow e a о-е y ea αi ie ea oa 0 e y

F) 8	00	ar	or	air	ir	ou	₹.	ire	ear	ure
u-e			oor	are	ur	ow	οι			
ue			ore		er					
ew			aw							
			aц							


Bảng Âm Vần Tiếng Việt Vietnamese Speed Sounds





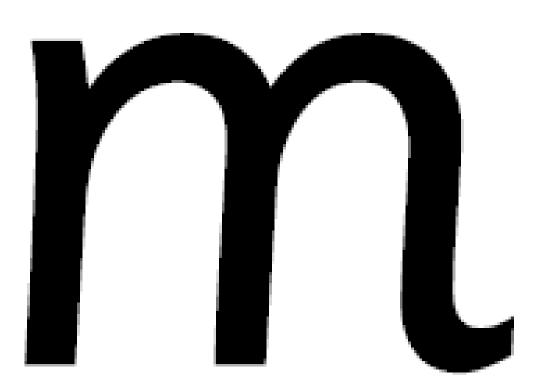


Sound mat




Tấp đọc âm: m-m-m-mèo Cách viết: Chân trước, chân sau, đuôi Handwrite: Leg, leg, toil

Developed by the Destructional School






Tấp đọc ẩm: a-a-a-cả Cách viết: Vòng quanh quá cả, đi lên rồi dọc xuống lá Handwrits: Round the lomata, up and down the leaf






Tấp đọc âm: s-s-s-sậu Cách viết: Cong xuống thân sâu Nandwrite: Wiggle down the worm






Tập đọc âm: d-d-d-dừa Cách viết: Vòng quanh quả dừa, đi lên cuống dài rồi xuống Handwrite: Round the coconut, up the long stem and down



Tập đọc âm; t-t-t-tôm Cách viết: Dọc xuống đuôi, ngang râu tôm Handwrite: Down the shrimp, across the whiskers

Developed by the Development Dekert "






Tấp đọc âm: c-c-c-cá Cách viết: Cong xuống cá chép Handwrite: Curly corp





Tấp đọc âm: k-k-k-kì đà Cách viết: Dọc thân kì đà, đuôi và chận Hanawrite: Down the monitor's body, tail and leg

Disologial by the State of State of State of






Tấp đọc âm: u-u-u-dù Cách viết : Dọc xuống, vòng dưới dù, đi lên rồi đi xuống vũng

NU'O'C Handwrite: Down and under the umbrella, up and draw the puddle

Developed by the State Onlean Artifact School





Tập đọc âm; b-b-b-bướm Cách viết: Dọc thân bướm xuống bộng, đi lên rồi vòng qua cánh Handwrite: Dawn the butterfly to the flower, up and over the wings





Tấp đọc âm: đ-đ-đ-đàn

Cách viết: Vòng quanh bung đàn, đi lên cố đàn rồi xuống,

chính đần Handwrite: Round the sound box, up the tall neck and down, cross for the

peg

Developed by the Delicentimal School



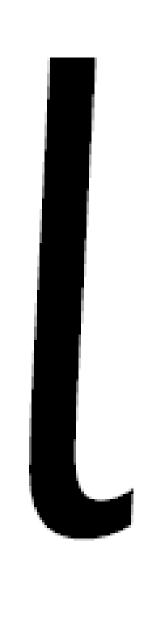
Tắp đạc âm: e-e-e-sé Cách viết: Vuất đầu sé rồi âm lấy thán Handwrite: Stroke the chin and hold the bird





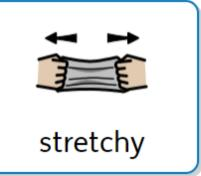
Tập đọc âm: I-I-I-là Cách viết: Dọc xuống là Handwrite: Đốwn the long loaf





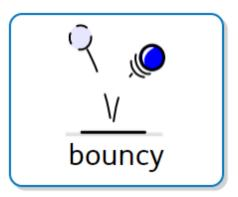
Read Write Inc. Phonics

Set 1 Sounds



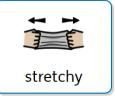




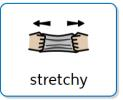





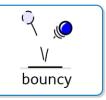




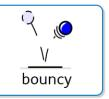




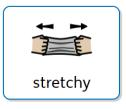




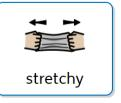




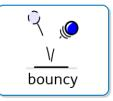





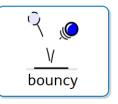




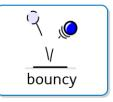




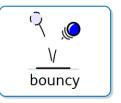





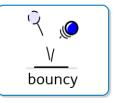





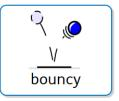




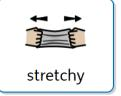





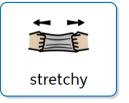





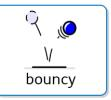




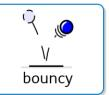





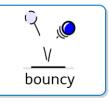




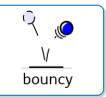




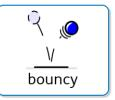





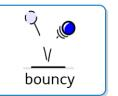











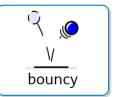





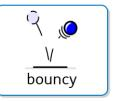





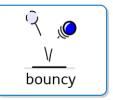











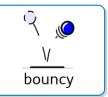










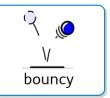





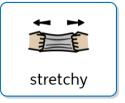










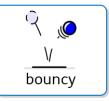




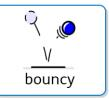










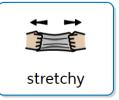









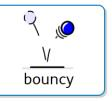





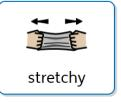













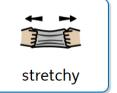





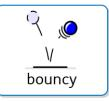




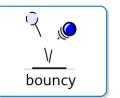





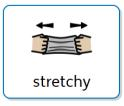








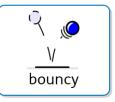





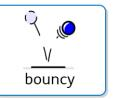





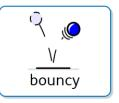





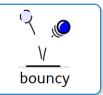




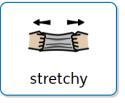












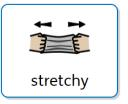





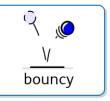






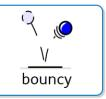




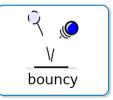












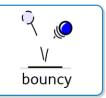




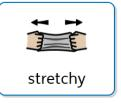




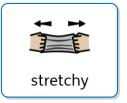






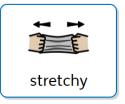



























SPEED SOUNDS



Activity 1

- The 'teacher' flips between the pictures and the sounds
- The 'pupil' needs to say the sounds correctly
- Remember teachers- lots of praise to your pupils!

YOUR COACHES WILL SUPPORT YOU

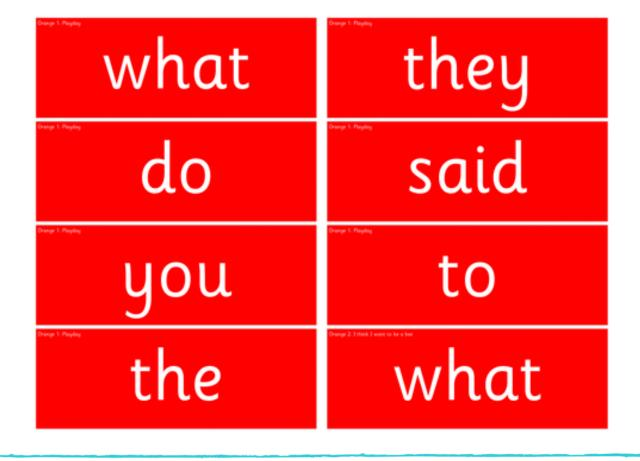
Terminology

Green words

at	mad
sad	dad
sat	mat



Red words



Terminology

Fred talk



Terminology



Special friends





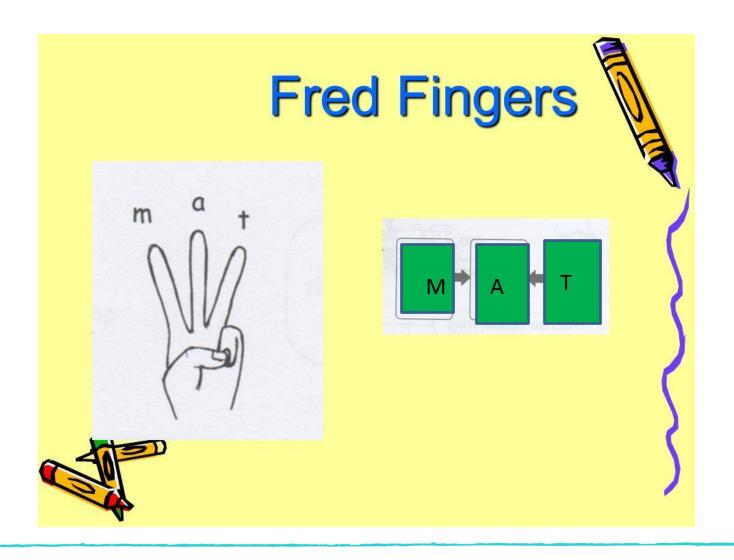
ng

kh

th

ch

gi













Activity 2

- The 'teacher' shows some Green Words.
- The 'pupil' needs to identify 'special friends' and then 'Fred talk' the word.
- Remember teachers- lots of praise to your pupils!

YOUR COACHES WILL SUPPORT YOU



Videos to support:

 $\frac{https://www.youtube.com/watch?v=UCI2mu7URB}{c\&t=72s}$

Link for purchasing English phonics resources: https://www.ruthmiskin.com/parentsandcarers/
https://tiki.vn/sach-read-write-inc-home-phonics-flashcards-by-ruth-miskin-uk-edition-paperback-p273749800.html



Next Coffee Mornings

- Set 2 and 3 Sounds 26th September 2024
- Books and Technology in phonics 3rd October
 2024

#